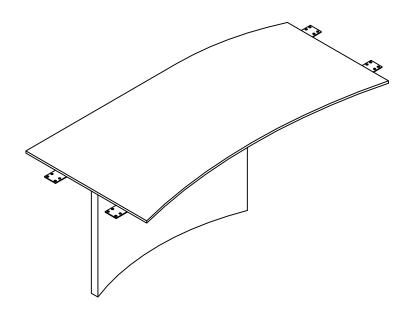
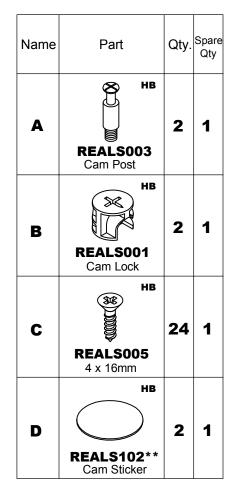


Medina Series [™]
Bridge, Left
Model No. MNBDGL



ASSEMBLY INSTRUCTIONS
CALL 1-800-822-8037 FOR ASSISTANCE

PARTS LIST

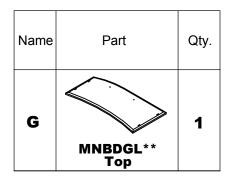


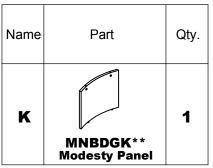
-			
Name	Part	Qty.	Spare Qty
E	REALS406	4	
F	Mntg Plate HB REALS414 Base Stand-Off	2	
	Name of the second seco		
	MNBDGHB		

Items with HB are in hardware box.

**Denotes Color Code

PARTS LIST





Pre-Assembled Replacement Part List

Replacement #	Part	Qty.
REALS425	Leveler	2

**Denotes Color Code

IMPORTANT!

Review ALL instructions before beginning assembly. These instructions are provided to avoid problems that may occur from improper assembly or installation. Mayline and/or its distributor are not responsible for failure resulting from improper assembly or installation of this product. Moreover, all warranties are void for failure to follow these assembly instructions.

1 Install Base Stand-off (F) into threaded inserts in underside of Top (G). Attach Mntg Plates (E) to the underside of adjacent Top (G) using Screws (C).

